

INDICATOR: Hospitalizations of Females Ages 13 and Over Due to Assaultive Injuries by Spouse or Partner

DEFINITION: The rate of hospitalizations due to assaultive injuries by spouse or partner (E967.3) per 100,000 females (13 and over)

NUMERATOR: Total number of females (13 and over) hospitalized due to assaultive injuries by spouse or partner (E967.3), by place of residence, in a calendar year

DENOMINATOR: The total female population (13 and over), by place of residence, in a calendar year

HEALTHY PEOPLE 2010 OBJECTIVE: None

Domestic Violence: Hospitalization due to violent injuries among females (ages 13 and over)

		Calif	ornia		Los Angeles County				
Year	Number	Rate	95% Confidence Interval		Number	Rate	95% Confide	ence Interval	
I eai	Number	Nate	Lower	Upper	Number	Nate	Lower	Upper	
2005	129	0.9	0.7	1.0	30	0.7	0.5	1.0	
2006	102	0.7	0.5	0.8	18	0.4	0.2	0.6	
2007	114	0.7	0.6	0.9	27	0.6	0.4	0.9	
2008	109	0.7	0.6	0.8	26	0.6	0.4	0.8	
2009	114	0.7	0.6	0.8	30	0.7	0.4	0.9	
2010	95	0.6	0.5	0.7	15	0.4	0.2	0.5	
2011	118	0.8	0.6	0.9	23	0.5	0.3	0.8	
2012	109	0.7	0.6	0.8	18	0.4	0.2	0.6	
2013	114	0.7	0.6	0.8	20	0.5	0.3	0.7	
2014	103	0.6	0.5	0.8	22	0.5	0.3	0.7	

Denominator: Total Female Population Ages 13 and Over							
Year	California	LA County					
2005	15,052,031	4,133,467					
2006	15,280,183	4,184,581					
2007	15,504,123	4,237,622					
2008	15,724,481	4,289,011					
2009	15,937,320	4,336,400					
2010	15,564,295	4,168,228					
2011	15,699,689	4,188,815					
2012	15,825,129	4,211,913					
2013	15,964,105	4,238,055					
2014	16,172,097	4,288,955					

Note: ICD-9-CM Diagnosis E967.3 - Perpetrator of child or adult abuse by spouse or partner or by ex-spouse or ex-partner.

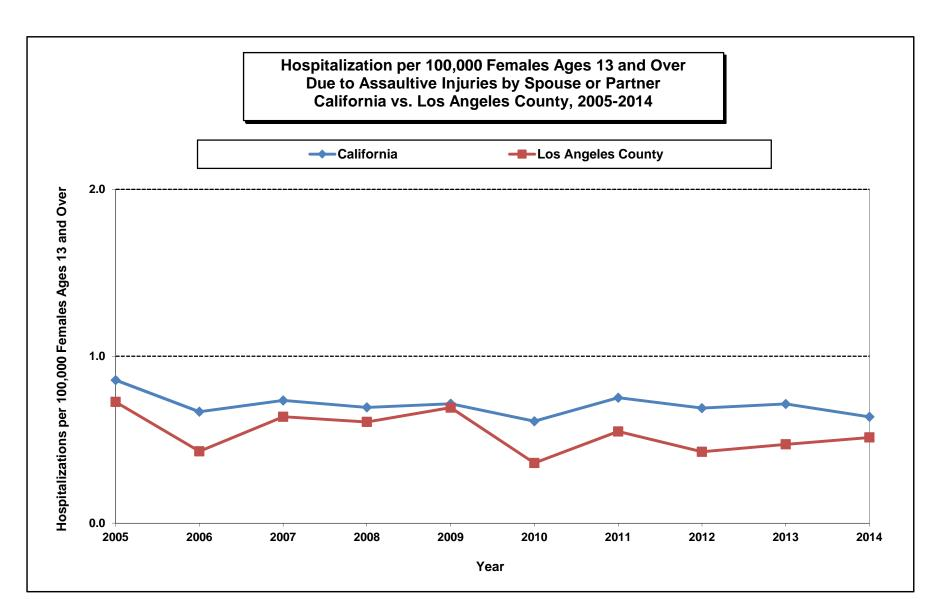
Source: California Office of Statewide Health Planning & Development, Patient Discharge Data. Prepared by California Department of Public Health,

Epidemiology & Prevention for Injury Control (EPIC) Branch, Injury Surveillance & Epidemiology Section. Data retrieved on June 9, 2017

Denominator Data: California Department of Finance, "Race/Ethnic Population with Age & Sex Detail, 1970-2050", Sacramento, California, May 2004.

Denominator Data: California Department of Finance, "Race/Ethnic Population with Age & Sex Detail, 1970-2050", Sacramento, California, July 2007.

Denominator Data: California Department of Finance, "Race/Ethnic Population with Age and Sex Detail, 2010-2060", Sacramento, California, January 2014.



Note: ICD-9-CM Diagnosis E967.3 - Perpetrator of child or adult abuse by spouse or partner or by ex-spouse or ex-partner.

Source: California Office of Statewide Health Planning & Development, Patient Discharge Data. Prepared by California Department of Public Health,
Epidemiology & Prevention for Injury Control (EPIC) Branch, Injury Surveillance & Epidemiology Section. Data retrieved on June 9, 2017
Denominator Data: California Department of Finance, "Race/Ethnic Population with Age & Sex Detail, 1970-2050", Sacramento, California, May 2004.
Denominator Data: California Department of Finance, "Race/Ethnic Population with Age & Sex Detail, 1970-2050", Sacramento, California, July 2007.
Denominator Data: California Department of Finance, "Race/Ethnic Population with Age and Sex Detail, 2010-2060", Sacramento, California, January 2014.

INDICATOR: Deaths Due to Assaultive Injuries (Homicides) among Adolescent and Adult Females Ages 10-44

DEFINITION: The three year average rate per 100,000 females (ages 10-44) of deaths due to homicide

(E-Codes 960.0-969.0)

NUMERATOR: The number of deaths due to homicide among females (ages 10-44), by place of residence

(three year average)

DENOMINATOR: The total female population age 10 through 44 for the middle year of the three year time period of interest

HEALTHY PEOPLE 2010 OBJECTIVE:

Reduce homicides to no more than 3.2 per 100,000 people.

(Objective 15-32) - (include all age groups)

HEALTHY PEOPLE 2020 OBJECTIVE:

Reduce homicides to no more than 5.5 per 100,000 people.

(Objective 29) - (include all age groups)

Risk Factors: Low income; gender (male); age (teens, young adults); race/ethnicity (African American, Hispanic);

history of abuse (victim of spousal/intimate, or child abuse); easy access to firearms; presence of

firearms at home

Domestic Violence: Deaths due to homicide among females (ages 10 to 44 years)

		Calif	ornia		LA County				
Three-Year	Number	Number Rate		95% Confidence Interval		Rate	95% Confide	ence Interval	
Average	Number	Kale	Lower	Upper	Number	Kale	Lower	Upper	
2005-2007	237	2.6	2.2	2.9	84	3.2	2.5	3.9	
2006-2008	228	2.4	2.1	2.8	79	3.0	2.4	3.7	
2007-2009	212	2.3	2.0	2.6	70	2.7	2.1	3.3	
2008-2010	192	2.1	1.8	2.4	67	2.6	2.0	3.2	
2009-2011	186	2.0	1.7	2.3	59	2.3	1.7	2.9	
2010-2012	180	2.0	1.7	2.3	51	2.0	1.5	2.6	
2011-2013	173	1.9	1.6	2.2	42	1.7	1.2	2.2	
2012-2014	#N/A	#N/A	#N/A	#N/A	#N/A	#N/A	#N/A	#N/A	

Numerator: Homicides to Females Ages 10-44								
Year	California	LA County						
2005	231	89						
2006	240	89						
2007	241	74						
2008	202	73						
2009	192	64						
2010	183	63						
2011	183	49						
2012	175	40						
2013	160	38						
2014	N/A	N/A						

Denominator: Total Female Population Ages 10-44							
Year	California	LA County					
2005	9,252,659	2,589,394					
2006	9,299,804	2,594,730					
2007	9,333,359	2,596,875					
2008	9,358,874	2,593,939					
2009	9,379,622	2,588,766					
2010	9,151,478	2,513,058					
2011	9,155,218	2,499,857					
2012	9,151,981	2,488,374					
2013	9,141,886	2,513,517					
2014	9,157,721	2,468,132					

Note: Because there is no domestic violence-specific external cause of injury (E-Code) in the current International Classification of Diseases (ICD) codebook, the numerator in this template reflects deaths due to all types of assaults except data for California 2000. Prior to 1999, ICD-9 codes E960-E969 were used; after 1999, ICD-10 codes U01-U02, X85-Y09 and Y87.1 were used. Data from California Department of Public Health, Epidemiology and Prevention for Injury Control (EPIC) Branch does not include ICD-10 code Y87.1 for assault (homicide) by all other and unspecified means and their sequelae.

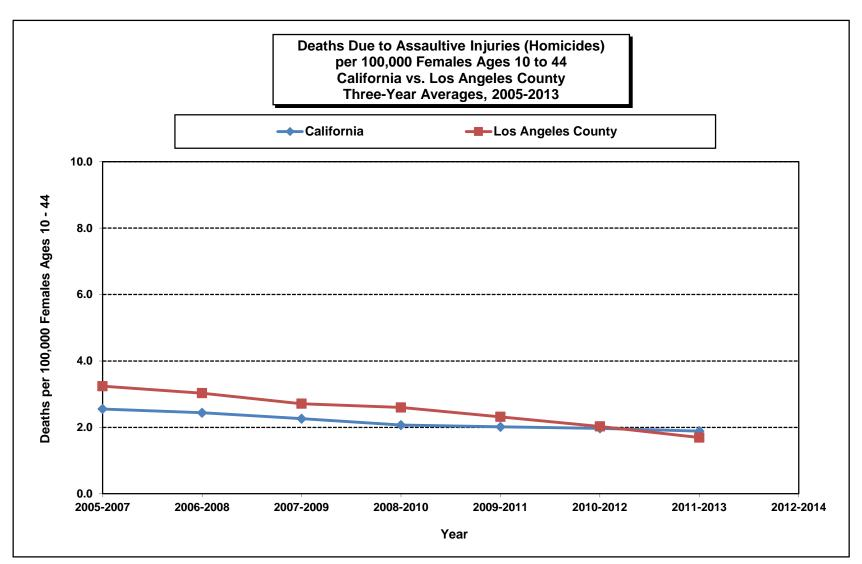
Sources: California Department of Public Health, Center for Health Statistics, OHIR Vital Statistics Sction, 2004-2014

Denominator Data: California Department of Finance, "Race/Ethnic Population with Age & Sex Detail, 1970-2050", Sacramento, California, May 2004.

Denominator Data: California Department of Finance, "Race/Ethnic Population with Age & Sex Detail, 1970-2050", Sacramento, California, July 2007.

Denominator Data: California Department of Finance, "Race/Ethnic Population with Age and Sex Detail, 2010-2060", Sacramento, California, January 2014.

Numerator Data: Deaths due to homicide among females (ages 10 to 44 years) not available for 2014 Page 3



Note: Because there is no domestic violence-specific external cause of injury (E-Code) in the current International Classification of Diseases (ICD) codebook, the numerator in this template reflects deaths due to all types of assaults except data for California 2000. Prior to 1999, ICD-9 codes E960-E969 were used; after 1999, ICD-10 codes U01-U02, X85-Y09 and Y87.1 were used. Data from California Department of Public Health, Epidemiology and Prevention for Injury Control (EPIC) Branch does not include ICD-10 code Y87.1 for assault (homicide) by all other and unspecified means and their sequelae.

Source: California Department of Public Health, Center for Health Statistics, OHIR Vital Statistics Sction, 2004-2014

Denominator Data: California Department of Finance, "Race/Ethnic Population with Age & Sex Detail, 1970-2050", Sacramento, California, May 2004.

Denominator Data: California Department of Finance, "Race/Ethnic Population with Age & Sex Detail, 1970-2050", Sacramento, California, July 2007.

Denominator Data: California Department of Finance, "Race/Ethnic Population with Age and Sex Detail, 2010-2060", Sacramento, California, January 2014.

Numerator Data: Deaths due to homicide among females (ages 10 to 44 years) not available for 2014

INDICATOR: Domestic Violence-Related Calls for Assistance

DEFINITION: The rate per 1,000 adult population (ages 18 and over) of domestic violence calls to law enforcement agencies

NUMERATOR: Total domestic violence-related calls for assistance to law enforcement agencies, by place of residence, in a calendar year

DENOMINATOR: The total adult population (ages 18 and over), by place of residence, in a calendar year

HEALTHY PEOPLE 2020 OBJECTIVE:

None

Domestic Violence-related calls for assistance in the adult population (ages 18 and over)

		Calif	ornia		Los Angeles County				
Year	Number of	Rate	95% Confide	ence Interval	Number of	Rate	95% Confide	ence Interval	
i eai	Calls	Nate	Lower	Upper	Calls	Nate	Lower	Upper	
2005	181,362	6.7	6.7	6.7	45,684	6.2	6.2	6.3	
2006	176,299	6.4	6.4	6.5	43,508	5.9	5.8	5.9	
2007	174,649	6.3	6.3	6.3	43,416	5.8	5.8	5.9	
2008	166,343	5.9	5.9	5.9	43,458	5.7	5.7	5.8	
2009	167,087	5.8	5.8	5.9	43,014	5.6	5.5	5.6	
2010	166,361	5.9	5.9	6.0	42,052	5.7	5.6	5.7	
2011	158,548	5.6	5.6	5.6	39,817	5.3	5.3	5.4	
2012	157,634	5.5	5.5	5.5	39,253	5.2	5.1	5.2	
2013	151,325	5.2	5.2	5.3	37,038	4.8	4.8	4.9	
2014	155,965	5.3	5.3	5.3	39,145	5.0	5.0	5.1	

Denominator: Total Adult Population Ages 18 and Over							
Year	California	LA County					
2005	26,998,154	7,346,813					
2006	27,392,671	7,412,995					
2007	27,803,081	7,452,332					
2008	28,242,702	7,588,678					
2009	28,695,960	7,691,014					
2010	28,039,250	7,437,595					
2011	28,355,882	7,503,243					
2012	28,655,634	7,570,542					
2013	28,967,836	7,640,268					
2014	29,450,233	7,754,198					

Note: Local police jurisdictions' mandated reporting on "domestic violence-related calls for assistance" is one data source commonly used to describe the frequency of domestic violence in California, because it is population-based and easily accessible. However, these data only illustrate local law enforcement practices and response to domestic violence calls and are not an adequate source for measuring either the prevalence or incidence of domestic violence injuries.

Data cannot be broken down by age; therefore, calls included both adults and juveniles.

Sources: California Department of Justice, OpenJustice

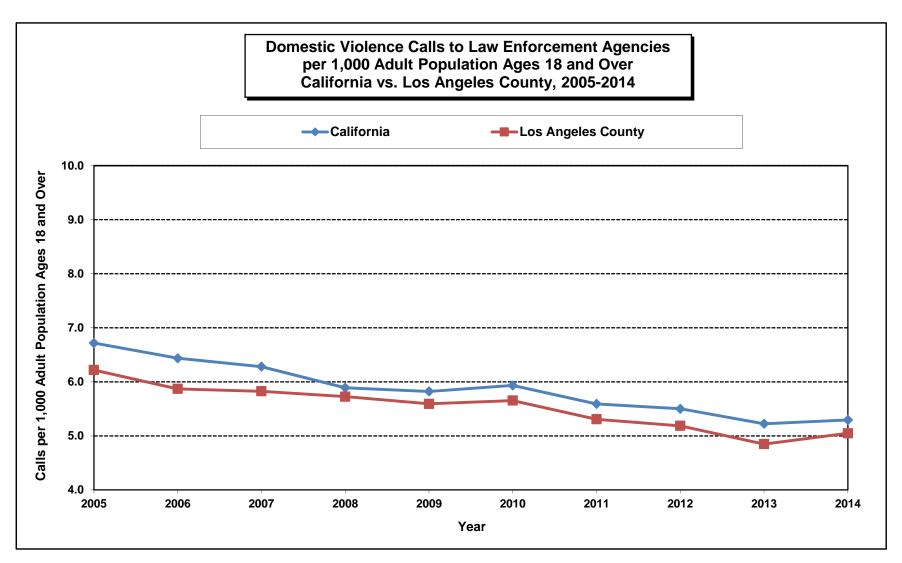
Domestic Violence-Related Calls for Assistance by Type of Call and Weapon, Los Angeles County, 2014.

California Department of Justice, Criminal Justice Statistics Center, Special Request Unit, California Criminal Justice Profile 2005-2014.

Denominator Data: California Department of Finance, "Race/Ethnic Population with Age & Sex Detail, 1970-2050", Sacramento, California, May 2004.

Denominator Data: California Department of Finance, "Race/Ethnic Population with Age & Sex Detail, 1970-2050", Sacramento, California, July 2007.

Denominator Data: California Department of Finance, "Race/Ethnic Population with Age and Sex Detail, 2010-2060", Sacramento, California, January 2014.



Note: Local police jurisdictions' mandated reporting on "domestic violence-related calls for assistance" is one data source commonly used to describe the frequency of domestic violence in California, because it is population-based and easily accessible. However, these data only illustrate local law enforcement practices and response to domestic violence calls and are not an adequate source for measuring either the prevalence or incidence of domestic violence injuries.

Data cannot be broken down by age; therefore, calls included both adults and juveniles.

Sources: California Department of Justice, OpenJustice

Domestic Violence-Related Calls for Assistance by Type of Call and Weapon, Los Angeles County, 2014.

California Department of Justice, Criminal Justice Statistics Center, Special Request Unit, California Criminal Justice Profile 2005-2014.

Denominator Data: California Department of Finance, "Race/Ethnic Population with Age & Sex Detail, 1970-2050", Sacramento, California, May 2004.

Denominator Data: California Department of Finance, "Race/Ethnic Population with Age & Sex Detail, 1970-2050", Sacramento, California, July 2007.

INDICATOR: Domestic Violence-Related Calls for Assistance: Proportion of Cases with Weapons

DEFINITION: The number and proportion of domestic violence-related calls to law enforcement agencies that involved weapons

NUMERATOR: Number of domestic violence-related calls with weapons

DENOMINATOR: Total number of domestic violence calls to law enforcement agencies

HEALTHY PEOPLE 2020 OBJECTIVE: None

Domestic Violence-Related Calls for Assistance: Cases with weapons

		Los Angeles County										
Year	Domestic v	iolence-related calls for	assistance	Number by Type of Weapon								
Teal	Number of Calls	Proportion (%)	Number with Weapons	Firearm	Knife or Cutting Instrument	Other Dangerous Weapon	Hands, Fist, Feet, etc.					
2005	48,041	71.7%	34,430	513	1,481	4,766	27,670					
2006	45,684	71.9%	32,862	528	1,353	4,449	26,532					
2007	43,508	67.7%	29,445	460	1,229	3,881	23,875					
2008	43,416	63.0%	27,340	411	1,145	3,383	22,401					
2009	43,458	62.5%	27,152	398	1,160	3,108	22,486					
2010	43,014	61.7%	26,541	345	1,086	2,995	22,115					
2011	42,052	62.3%	26,197	347	888	2,968	21,994					
2012	39,253	63.0%	24,732	297	1,021	2,723	20,691					
2013	37,038	65.5%	24,277	276	931	2,817	20,253					
2014	39,145	65.5%	25,657	285	901	2,974	21,497					

Note: Data cannot be broken down by age; therefore, calls included both adults and juveniles.

Source: California Department of Justice, OpenJustice

Domestic Violence-Related Calls for Assistance by Type of Call and Weapon, Los Angeles County, 2014.

California Department of Justice, Criminal Justice Statistics Center, Special Request Unit, California Criminal Justice Profile 2005-2014.

INDICATOR: Domestic Violence: Arrest Rate for Spousal Abuse

DEFINITION: The rate per 1,000 adult population (ages 18 and over) of arrest for domestic violence incidence

NUMERATOR: The total number of adults arrested for spousal abuse (violation of Penal Code Section 273.5, male and

female perpetrators), by place of residence, in a calendar year

DENOMINATOR: The total adult population (ages 18 and over), by place of residence, in a calendar year

HEALTHY PEOPLE 2020 OBJECTIVE: None

Domestic Violence: Arrests for spousal abuse

	California							Los Angeles County				
Year	Total	Male	Female	Rate	Lower 95% CI	Upper 95% CI	Total	Male	Female	Rate	Lower 95% CI	Upper 95% CI
2005	48,854	39,325	9,529	1.8	1.8	1.8	12,931	10,485	2,446	1.8	1.7	1.8
2006	46,353	37,235	9,118	1.7	1.7	1.7	11,911	9,633	2,278	1.6	1.6	1.6
2007	45,083	36,116	8,967	1.6	1.6	1.6	11,208	9,120	2,088	1.5	1.5	1.5
2008	43,911	35,264	8,647	1.6	1.5	1.6	10,741	8,665	2,076	1.4	1.4	1.4
2009	43,515	34,213	9,302	1.5	1.5	1.5	10,652	8,458	2,194	1.4	1.4	1.4
2010	42,588	33,411	9,177	1.5	1.5	1.5	10,722	8,577	2,145	1.4	1.4	1.5
2011	40,926	31,244	9,682	1.4	1.4	1.5	10,291	8,050	2,241	1.4	1.3	1.4
2012	38,609	29,343	9,266	1.3	1.3	1.4	9,752	7,594	2,158	1.3	1.3	1.3
2013	37,877	28,895	8,982	1.3	1.3	1.3	9,489	7,298	2,191	1.2	1.2	1.3
2014	#N/A	#N/A	#N/A	#N/A	#N/A	#N/A	#N/A	#N/A	#N/A	#N/A	#N/A	#N/A

Denominator: Total Adult Population Ages 18 and Over							
Ages 16	and Over						
California	LA County						
26,998,154	7,346,813						
27,392,671	7,412,995						
27,803,081	7,452,332						
28,242,702	7,588,678						
28,695,960	7,691,014						
28,039,250	7,437,595						
28,355,882	7,503,243						
28,655,634	7,570,542						
28,967,836	7,640,268						
29,450,233	7,754,198						

Source:

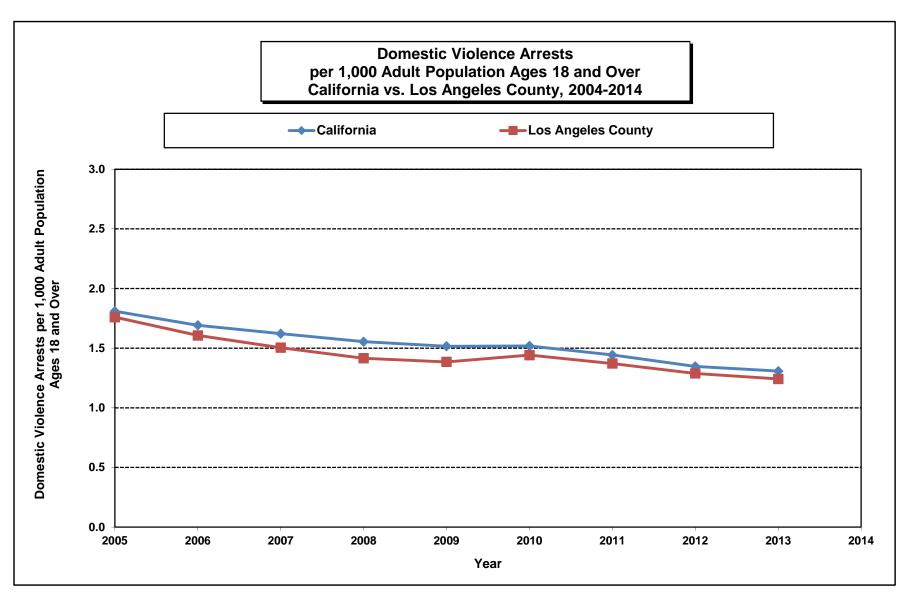
California Department of Justice, Criminal Justice Statistics Center, Special Request Unit, 2005-2014.

Denominator Data: California Department of Finance, "Race/Ethnic Population with Age & Sex Detail, 1970-2050", Sacramento, California, May 2004.

Denominator Data: California Department of Finance, "Race/Ethnic Population with Age & Sex Detail, 1970-2050", Sacramento, California, July 2007.

Denominator Data: California Department of Finance, "Race/Ethnic Population with Age and Sex Detail, 2010-2060", Sacramento, California, January 2014.

N/A: Data for California and Los Angeles arrests for spousal abuse not available for 2014.



Source:

California Department of Justice, Criminal Justice Statistics Center, Special Request Unit, 2005-2014.

Denominator Data: California Department of Finance, "Race/Ethnic Population with Age & Sex Detail, 1970-2050", Sacramento, California, May 2004.

Denominator Data: California Department of Finance, "Race/Ethnic Population with Age & Sex Detail, 1970-2050", Sacramento, California, July 2007.

Denominator Data: California Department of Finance, "Race/Ethnic Population with Age and Sex Detail, 2010-2060", Sacramento, California, January 2014.

N/A: Data for California and Los Angeles arrests for spousal abuse not available for 2014.